PRELIMINARY RESULTS 2019 12 months ended 31 December 2019

LAGNDA



ASTON MARTIN

PENNY HUGHES Chair of the Board





ASTON MARTIN

ANDY PALMER Group Chief Executive Officer





Agenda

- **1** 2019 key results
- **2** Financial review and guidance

DBS

ASTON MARTIN LAGONDA

- **3** Strategic update
- **4** Q&A

Appendix

2019: A challenging year



Revenue down 9%; Core retail sales up 12%, exceeding wholesales; Core wholesales down 7%

Profit impacted by lower sales, higher selling costs and lower margins

Performance of business prompted operational and financial review as announced 31 January

Completion of St. Athan with official opening in December 2019; planned launch of DBX in Q2 2020



DBX receiving positive press reviews; order book built rapidly since opening November 2019



Launched DBS Superleggera Volante in Q3 and Vantage AMR (manual) in Q4; Delivered 64 Specials including 19 DB4 GT Zagato Continuations



Challenging trading performance in 2019 led to a reset of business plan and proposed equity financing

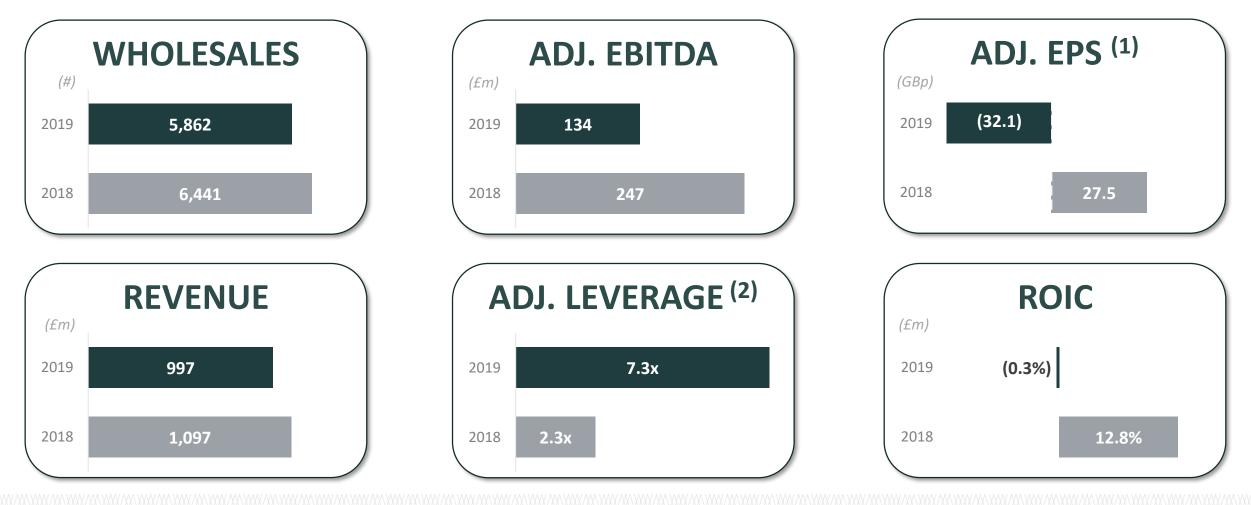
MARK WILSON EVP & Chief Financial Officer





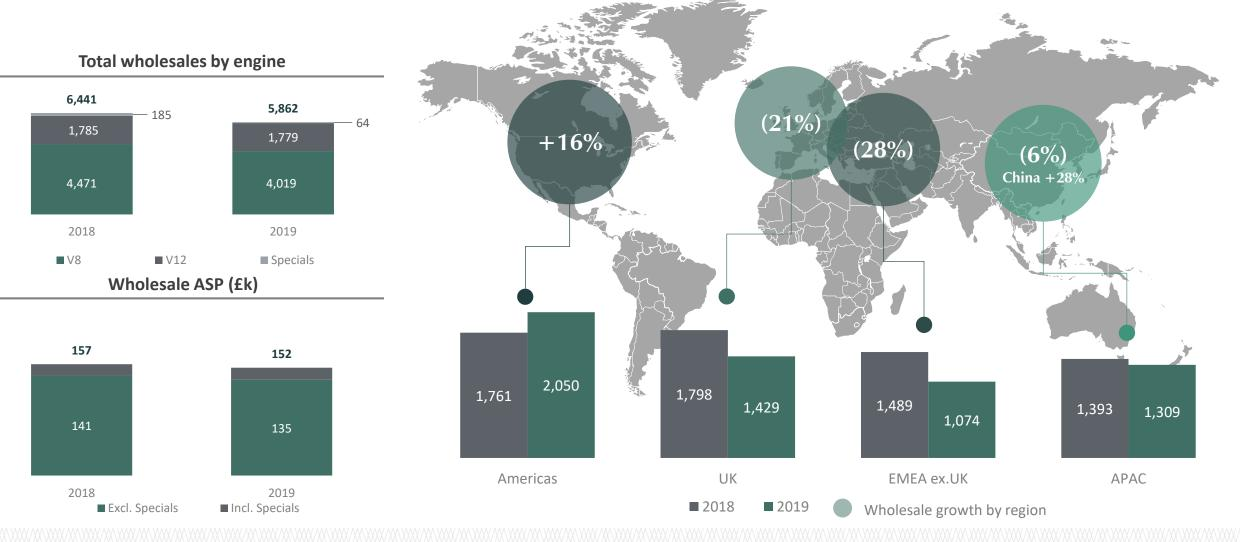
FY 2019 financial results

7

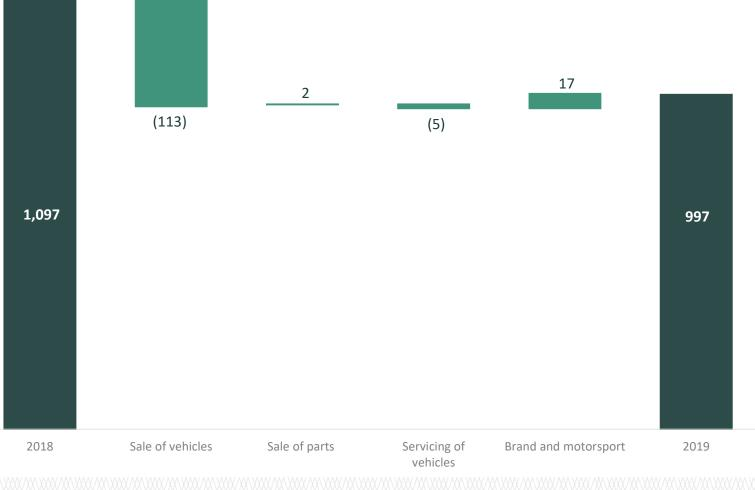


Note: See Appendix for more detail on APMs; (1) 2018 normalised adjusted diluted EPS, based on the number of shares in issue since the IPO to 31 December 2018 (2) 2019 net debt including £111m lease liabilities following the adoption of IFRS 16 was £988m and 2019 LTM adjusted EBITDA included in the adjusted leverage calculation excludes ASTON MARTIN LAGONDA the £15m benefit from first time adoption of IFRS 16

Total wholesales decreased by 9%, Americas now largest region



Total revenues decreased by 9%



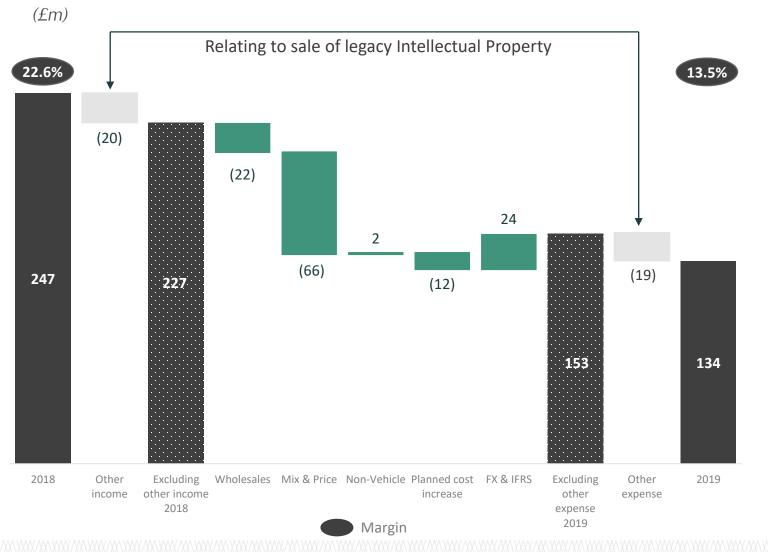


ASTON MARTIN LAGONDA

4

Note: Certain financial data within this presentation has been rounded; See Appendix for more detail on APMs;

Adj. EBITDA decreased to £134m



Intellectual Property provision EBITDA of £153m, excluding £19m provision

relating to sale of intellectual property realised as income in 2018

Decline driven by wholesales and mix Fewer wholesales, headwind from increased retail financing support and mix shift to Vantage

Cost increase, greater than planned

Marketing spend to support retail campaigns, particularly in the US, contributed to nonrealisation of planned SG&A savings; and first time St Athan costs and full year PLC costs



IFRS 16 and FX

£15m benefit of first time adoption of IFRS 16; foreign exchange benefit of £9m



Pre-tax adjusting items of £49m

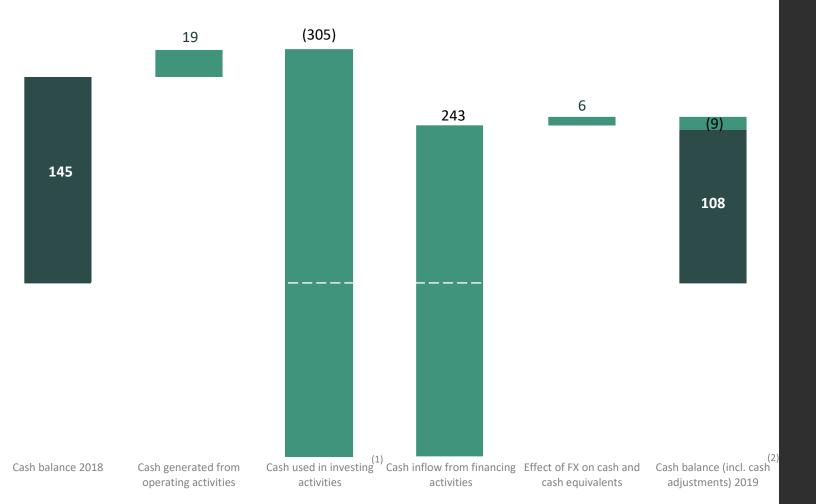
Principally due to impairment of Rapide E programme assets (£39m) and one-off £7m adjusting finance expense recognised in H1

ASTON MARTIN LAGONDA

Note: Certain financial data within this presentation has been rounded; See Appendix for more detail on APMs;

Year-end cash balance of £108m

(£m)



£19m operating cash generation

Net working capital outflow of £84m reflected an inventory outflow of £33m (including Brexit stock £9m) and receivables and payables outflow (£99m) offset by a £48m net inflow from deposits



CAPEX £310m broadly in-line with guidance and unchanged year-on-year Reduced investment from original plan <u>due to</u>

liquidity constraints; prioritised investment in St. Athan, DBX and Aston Martin Valkyrie

Net cash outflow of £37m²

Increase to financing activity by £243m, primarily due to \$190m mirror notes issued in April and \$150m bonds issued in October

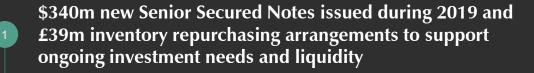
Note: Certain financial data within this presentation have been rounded; (1) Net of interest received from investing activities; (2) Cash not available for short-term use of £9m included in net debt, but not included in cash balance

ASTON MARTIN LAGONDA

11

Net debt of £876m; Adjusted leverage increased to 7.3x





Upon completion of £182m placing to Stroll-led consortium, \$100m of Delayed Draw Notes no longer planned to be drawn **RCF draw down of £70m, unchanged year-on-year**

Adjusted net leverage increased to 7.3x Excludes £111m of lease liabilities from adoption of IFRS 16 and £15m benefit to LTM adjusted EBITDA

Note: Certain financial data within this presentation have been rounded; (1) Defined as net debt / adj. EBITDA; (2) Senior secured notes include FX benefit (USD denominated) (3) Cash not available for short-term use of £9m added to year-end net change in cash for adjusted leverage calculation

Placement and rights issue timeline



Prospectus publication

Prospectus release today (27 February)

General Meeting

A general meeting will take place 16 March, where two ordinary and two special resolutions must be passed for the Placing and Rights Issue to proceed

Nil-paid rights trading period

Rights expected to formally launch 18 March

Results of rights issue Announcement of results on 2 April

Summary of Placing and Equity Raise

- Yew Tree, a vehicle controlled by Mr. Stroll provided £55.5m of short-term working capital support in February 2020
- Proposed placing of 45.6m new ordinary shares in the capital of the company at a price of £4.00 per share to Mr. Stroll and his consortium to raise £182m, representing c. 16.7% of postplacing shares
- Fully underwritten rights issue to raise £317m (the "Rights Issue")
- Prestige/Strategic European Investment Group have undertaken to take up 100% of their rights
- Adeem/Primewagon intend to take up 39% of their rights
- The Stroll-led consortium has undertaken to take up in full its rights under the rights issue and has agreed to buy the Adeem/Primewagon remaining rights in full





2020 – focused on execution

- Delivering DBX, Vantage relaunch and Aston Martin Valkyrie
- Uncertainty of Covid-19: potential impact on Chinese demand and supply chain risk



Materially lower sports car wholesales year-on-year; plan to reduce dealer inventories to luxury norm



Adjusted EBITDA expected to be almost entirely H2 weighted; wholesale cadence, DBX timings and Specials H2 weighted



Operational cost savings of £10m p.a., £7m in 2020 after one-off costs, broadly offsetting St Athan increase

ASTON MARTIN LAGONDA



Working capital outflow of c. £100m for the year; up to £100m incremental inventory in H1, partially offset by receivables unwind and deposit inflow



Capital expenditure c.£285m, about 1/2 in Q1 and 2/3 in H1; D&A c.£220m; Net interest⁽¹⁾ c.£90m



Longer-term opportunity for significant growth, recovery of margins and path to cash generation

ANDY PALMER Group Chief Executive Officer





Revised plan



Controlling production, prioritising demand over supply and regaining strong price position



De-risk the business, gradually de-leveraging through controlled CAPEX and operating costs



Focus on delivering exciting new products in 2020, highlighted by Vantage Roadster, DBX and Aston Martin Valkyrie



Development of fuel efficient, modular V6 engine with hybrid and plugin hybrid capabilities



Mid-engine core car, Vanquish, now expected to be revealed following the unveil of the Valhalla in 2022

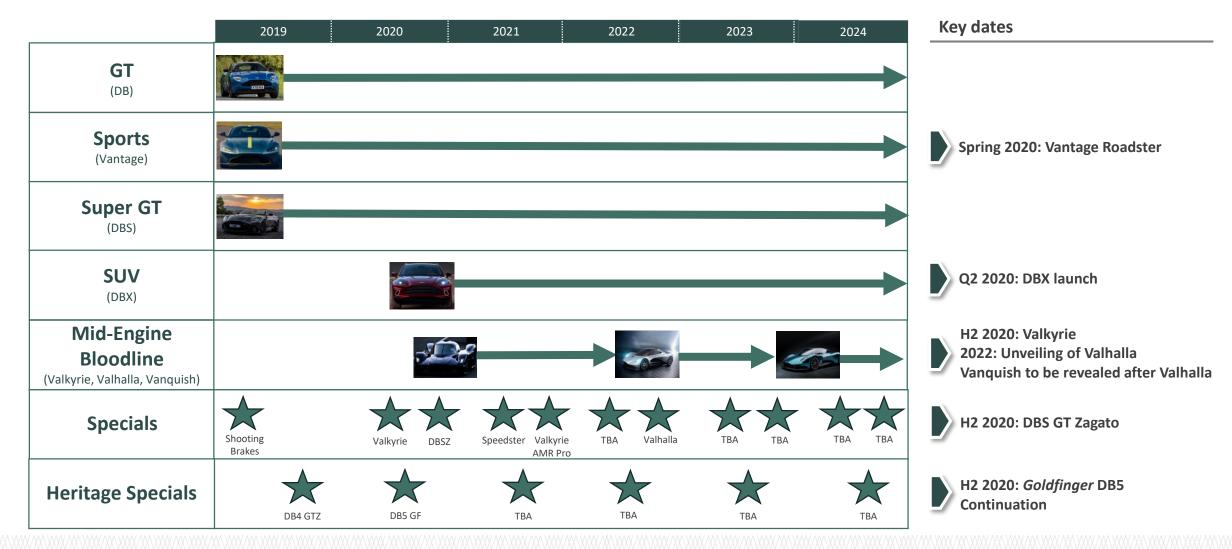


Lagonda brand will be relaunched no earlier than 2025



Controlled production and quality to reset, de-risk and stabilise the business

Product plan with revised programme timings



Product launches in 2020

Core

Specials









St Athan preparing for start of production

St Athan complete



Planned DBX launch scheduled for Q2 2020

Third production trial has started

Employees now at site and working on completion of DBX



Gaydon trained employees training new employees at factory





St Athan to reach 600 employees by start of production







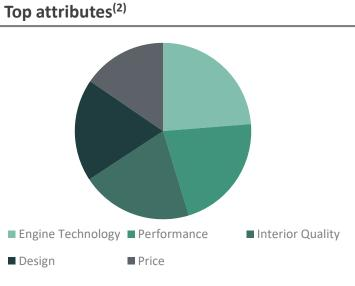
DBX specifications

➢ Price: £158,000⁽¹⁾

➤ Retail: Luxury family customer

- Total order book: >planned 2020 retail sales
- ➤ New to brand: >50% of orders

> APAC & Americas: > 60% of orders







ASTON MARTIN LAGONDA

Note: (1) Pricing subject to region (US - \$189,000; Germany – €193,500; Japan - ¥22,995,000; and China – 2,378RMB) (2) Media reviews for November 2019 launch month

20

More efficient operating footprint

- A voluntary redundancy and early retirement programme actioned in 2019 saw a 22% reduction in year-end headcount
- Plans in place to close or reduce our property footprint at up to 6 of our 20 operating sites globally
- 2020 planned c.5% reduction in operating costs (ex. D&A) offsetting incremental costs of St Athan
- Confirming production of V12 engines in the UK from 2021, increasing domestic production content and generating cost benefits



New strategic investment with Lawrence Stroll consortium¹

Strengths of Strategic Partnership

- Stroll-led consortium brings strong and proven expertise in both automotive retail and luxury brands
- Stroll will be Executive Chair, with ability to appoint a further board member upon meeting certain criteria
- Ability to leverage F1[™] to provide a strong platform for Aston Martin Lagonda's mid-engine line-up

Aston Martin F1[™] team

- New Aston Martin F1TM team from 2021
 - 10-year initial term; Aston Martin Lagonda will receive economic interest in the team
 - Team sponsorship from 2021 and subsequent four years, commercial terms commensurate with current annual expenditure, renewable for five years, subject to satisfying certain conditions at the time
- Aston Martin will continue proud sponsorship of the Red Bull Racing F1TM team in 2020; technology partnership continues until Aston Martin Valkyrie is delivered



Reset, stabilise and de-risk the business to fulfil the true potential of this great British luxury car company





Proposed Placing of £182m and Rights Issue of £317m to strengthen balance sheet and improve liquidity



Strategic Investment by Lawrence Stroll who brings strong and proven expertise in automotive retail and luxury brands



Successful delivery of DBX in 2020; planned launch on track for Q2 2020



Reset plan to control production and quality, de-risk the business and focus on the delivery of new products in 2020



Cash from operating activities

(£m)

£m	31-Dec-19	31-Dec-18	
Adj. operating profit	5	147	
Adjusting operating items	(42)	(74)	
Operating (loss)/profit	(37)	73	
D&A	127	100	
Increase in inventories	(33)	(38)	
Increase in trade and other receivables	(29)	(122)	
(Decrease)/increase in trade and other payables	(70)	136	
Increase in advances and deposits from customers	48	79	
Other	26	10	
Income tax paid	(13)	(8)	
Cash flow from operations	19	223	

D&A increased reflecting the impact of new model launches and IFRS 16 (£12m)⁽¹⁾

Inventory increase of £33m weaker than expected wholesale performance and stock held in anticipation of the U.K.'s planned exit from European Union (c.£9m)

Receivables increase due to timing of wholesales

Payables decreased £70m predominantly due to capex timing; partially offset by deposit increases of £48m

Income Statement, Cash Flow and Net Debt

£m	31-Dec-19	31-Dec-18
Revenue	997	1,097
Cost of sales	(643)	(661)
Gross profit ⁽¹⁾	355	436
Gross margin	35.6%	39.7%
Operating expenses ⁽¹⁾	(330)	(309)
of which depreciation & amortisation ⁽²⁾	127	100
Other Income	(19)	20
Adj. operating profit	5	147
Adj. operating profit margin	0.5%	13.4%
Adjusting operating items	(42)	(74)
Operating (loss)/profit	(37)	73
Net financing expense	(67)	(141)
of which adjusting financing items	(7)	(62)
Loss before tax	(104)	(68)
Taxation	(-)	11
Reported net income	(104)	(57)
Adj. EBITDA	134	247
Adj. EBITDA margin	13.5%	22.6%
Adj. (loss)/profit before tax	(56)	68
Diluted EPS (pence)	(49.6)	(31.0)
Adjusted diluted EPS (pence) ⁵	(32.1)	27.5

£m	31-Dec-19	31-Dec-18
Net cash generated from operating activities	19	223
Net cash used in investing activities	(305)	(306)
Net cash inflow from financing activities	243	58
Effect of exchange rates on cash and cash equivalents	6	3
Cash not available for short-term use ⁽³⁾	(9)	-
Net cash outflow	(37)	(23)
Cash balance	108	145
Borrowings	954	704
Inventory repurchase arrangement	39	-
Other financial assets ⁽³⁾	9	-
Net debt	876	560
Adj. EBITDA	134	247
Adj. Leverage ⁽⁴⁾	7.3x	2.3x
Adjusted ROIC	(0.3%)	12.8%

Note: See Appendix for more detail on APMs; (1) Excludes adjusting items; (2) Includes loss on disposal of fixed assets £0.9m (2018: £0.4m), (3) Other Financial Assets contain cash not available for use, but included in leverage calculation; (4) Excluding the £15m IFRS 16 EBITDA benefit; (5) 2018 adjusted diluted EPS is presented on a normalised basis

Recent Accounting Policies

IFRS 16 *Leases* effective from 1 January 2019

The application of IFRS 16 required the Group to make estimates that affect the valuation of lease liabilities and right-of-use lease assets. These predominantly include determining the contracts that fall under IFRS 16, the contract term and the interest rate used for the discounting of future cash flows.

The lease term determined by the Group comprises a non-cancellable period, periods covered by an option to extend if the Group is reasonably certain to exercise the option and periods covered by an option to terminate if the Group is reasonably certain not to exercise that option. The same period is applied to determine the useful economic life and therefore the depreciation rate of the right-of-use lease assets.

The modified retrospective transition approach was chosen under which, prior to reflecting the impact of lease incentives, deposits and an estimate of costs to dismantle, the Group evaluated its lease liability using incremental borrowing rates assessed at the date of transition with a right-of-use assets of equal value.

The Group has elected, under IFRS 16, not to recognise right-of-use lease assets and lease liabilities for short-term and low value leases. It continues to recognise these lease costs on a straight-line basis over the lease term within Administrative and other operating expenses in the Consolidated Income Statement.

The equity reserves of the Group at 1 January 2019 have been adjusted to reflect the derecognition of legal and other costs associated with lease agreements previously expensed over the lease term. Whilst qualifying costs of this nature incurred would be included in the value of the associated right-of-use asset following adoption of IFRS 16, under the transition approach adopted this treatment is not followed.

Management have implemented new processes and procedures across the Group to ensure compliance with the new accounting standard.

As Reported 31 December 2019 (£m)		Add back IFRS 16 interest charge	IFRS 16	Less Amortization of legal fees	Less lease incentives	Less lease cost	Excluding impact of IFRS 16
Revenue	997.3	-	-	-	-	-	997.3
Cost of sales	(642.7)	-	-	-	-	-	(642.7)
Gross profit	354.6	_	-	-	-	_	354.6
Selling and distribution expenses	(95.0)	-	-	_	-	-	(95.0)
Administrative and other operating expenses	(277.3)	-	12.3	(0.2)	1.2	(15.5)	(279.5)
Other (expense)	(19.0)	-	-	-	-	-	(19.0)
Operating (loss)	(36.7)	-	12.3	(0.2)	1.2	(15.5)	(38.9)
Finance Income	16.3	-	-	-	-	-	16.3
Finance Expense	(83.9)	4.6	-	-	-	_	(79.3)
(Loss) before tax	(104.3)	4.6	12.3	(0.2)	1.2	(15.5)	(101.9)
Adjusted EBITDA	134.2	-	-	(0.2)	1.2	(15.5)	119.7

Alternative Performance Measures

All metrics and commentary in this presentation exclude adjusting items unless stated otherwise.

Certain financial data within this presentation have been rounded.

In the reporting of financial information, the Directors have adopted various Alternative Performance Measures ("APMs"), previously called 'Non GAAP measures'. APMs should be considered in addition to IFRS measurements. The Directors believe that these APMs assist in providing useful information on the underlying performance of the Group, enhance the comparability of information between reporting periods, and are used internally by the Directors to measure the Group's performance.

The key APMs that the Group focuses on are as follows:

- (i) Adjusted EBT is the (loss)/profit before tax and adjusting items as shown in the Consolidated Income Statement.
- (ii) Adjusted EBIT is the (loss)/profit from operating activities before adjusting items.
- (iii) Adjusted EBITDA removes depreciation, loss on sale of fixed assets and amortisation from adjusted EBIT.
- (iv) Adjusted Earnings Per Share is loss after tax before adjusting items as shown in the Consolidated Income Statement, divided by the weighted average number of ordinary shares in issue during the reporting period.
- (v) Normalised Adjusted Earnings Per Share is loss after tax before adjusting items as shown in the Consolidated Income Statement, divided by the closing number of ordinary shares in issue at the end of the reporting period.
- (vi) Net Debt is current and non-current borrowings in addition to inventory repurchase arrangements, less cash and cash equivalents and cash held not available for short-term use but excluding lease liabilities recognised following the adoption of IFRS 16, as shown in the Consolidated Statement of Financial Position.
- (vii) Adjusted leverage is represented by the ratio of Net Debt plus IFRS 16 lease liabilities, to the last twelve months ('LTM') Adjusted EBITDA.
- (viii) Adjusted Return on Invested Capital represents adjusted operating profit after adjusted tax divided by the sum of gross debt, including inventory repurchase arrangements whilst excluding lease liabilities, and equity.

APM reconciliation and 2019 Adjusting items

Income Statement reconciliation

2019 Adjusting items

£m	31-Dec-19	31-Dec-18	£m	Income Statement	Cash
(Loss) for the year before tax	(104)			39	-
Adjusting operating expenses	42	74	Restructuring Costs	3	3
Adjusting finance expenses	7	62	Adjusting Operating items	42	3
Adjusted EBT	(56)	68			
Adjusted finance (income)	(16)	(4)	Movement on derivatives	7	-
Adjusted finance expense	77	83	Adjusting Financing items	7	
Adjusted EBIT	5	147			
Reported depreciation	43	32	Total Adjusting items before tax	49	3
Reported amortisation	85	68			
Loss on disposal of fixed assets	1	-			
Adjusted EBITDA	134	247			

EPS and Adjusted ROIC reconciliation

Earnings per share ("EPS") reconciliation

	31-Dec-19	31-Dec-18
Basic EPS		
(Loss) available for equity holders (£m)	(113)	(63)
Basic weighted average number of ordinary shares (#m) ⁽¹⁾	228	202
Basic EPS (pence)	(49.6)	(31.0)
Diluted EPS		
Diluted weighted average number of ordinary shares (#m)	228	202
Diluted EPS (pence)	(49.6)	(31.0)

Adjusted EPS		
(Loss) available for equity holders (£m)	(113)	(63)
Adjusting items		
Adjusted operating expenses before tax (£m)	42	74
Adjusted finance expenses before tax (£m)	7	62
Tax on adjusting items before tax (£m)	(9)	(11)
Adjusted earnings available for equity holders (£m)	(73)	63
Diluted weighted average number of ordinary shares (#m)	228	202
Adjusted diluted EPS (pence)	(32.1)	31.1
Normalised adjusted diluted EPS		
Adjusted earnings (£m)	(73)	63
Diluted number of ordinary shares as at 31 December (#m) ⁽²⁾	228	228
Normalised adjusted diluted EPS (pence)	(32.1)	27.5

Adjusted ROIC calculation

£m	31-Dec-19	31-Dec-18
Adj. Operating Profit (EBIT)	5	147
Tax on adjusted operating profit (credit)	(9)	1
Adj. operating profit after tax	(4)	148
Senior Secured Notes	830	591
Unsecured loans	-	1
Inventory repurchase arrangement	39	-
Bank loans and overdrafts	124	112
Gross Debt	993	704
Equity	359	449
Gross Debt + Equity	1,352	1,153
ROIC	(0.3%)	12.8%

(1) Weighted average number of ordinary shares over the period, including share split at IPO; (2) Number of ordinary shares as at 31 December 2019 have been used for the basis for the current year normalised EPS calculation. This represents an indication of the weighted average number of ordinary shares for evaluating future performance.



£m	31-Dec-19	31-Dec-18	% change	Q4-19	Q4-18	% change
Total wholesale volumes (#) ⁽¹⁾	5,862	6,441	(9%)	1,923	2,366	(19%)
Revenue	997.3	1,096.5	(9%)	340.1	389.2	(13%)
Adj. EBITDA	134.2	247.3	(46%)	64.5	87.0	(26%)
Adj. operating profit	5.4	146.9	(96%)	27.2	55.4	(51%)
Operating (loss)/profit	(36.7)	72.8	n.m.	(9.5)	(16.9)	44%
Loss before tax	(104.3)	(68.2)	n.m.	(12.0)	(92.1)	n.m.

ASTON MARTIN LAGONDA

Note: See Appendix for more detail on APMs; (1) Includes Specials

Disclaimer

This presentation has been prepared by Aston Martin Lagonda Global Holdings plc ("AML") solely for use at the preliminary results analyst and investor meetings being held on Thursday, February 27, 2020 in connection with a discussion of its full year 2019 results. For purposes of this notice, this "presentation" shall include these slides and any question-and-answer session that follows oral briefings by AML's executives. This presentation is for informational purposes only does not constitute an offer to sell or the solicitation of an offer to buy AML securities. Furthermore, this presentation does not constitute a recommendation to sell or buy AML securities.

No representations or warranties, express or implied, are made as to, and no reliance should be placed on, the accuracy, fairness or completeness of the information presented or contained in this presentation. This presentation contains certain forward-looking statements, which are based on current assumptions and estimates by the management of AML. Past performance cannot be relied upon as a guide to future performance and should not be taken as a representation that trends or activities underlying past performance will continue in the future. Such statements are subject to numerous risks and uncertainties that could cause actual results to differ materially from any expected future results in forward-looking statements. These risks may include, for example, changes in the global economic situation, and changes affecting individual markets and exchange rates. AML provides no guarantee that future development and future results actually achieved will correspond to the forward-looking statements included here, and accepts no liability if they should fail to do so. We undertake no obligation to update these forward-looking statements, which may result from events or circumstances arising after the date of this presentation. This presentation is confidential and is being delivered to selected recipients only. It may not be reproduced (in whole or in part), distributed or transmitted to any other person. By attending the meeting at which this presentation is being given, you will be deemed to have represented, warranted and undertaken that you have read and agree to comply with the contents of this presentation is notice.

Disclaimer continued

Nothing in this presentation should be interpreted as a term or condition of the rights issue. Any decision to purchase, subscribe for, otherwise acquire, sell or otherwise dispose of any nil paid rights, fully paid rights or new shares must be made only on the basis of the information contained in the prospectus related to the rights issue once published. Copies of that prospectus will, following publication, be available from the registered office of the Company and on its website at <u>www.astonmartinlagonda.com</u>.

This presentation does not contain or constitute an offer for sale or the solicitation of an offer to purchase securities in the United States. The securities referred to herein have not been and will not be registered under the US Securities Act of 1933, as amended (the Securities Act), or with any securities regulatory authority of any state or jurisdiction of the United States, and may not be offered or sold in the United States absent registration under the Securities Act or an available exemption from, or transaction not subject to, the registration requirements of the Securities Act. There will be no public offer of the securities in the United States. None of the securities, this presentation or any other document connected with the Rights Issue has been or will be approved or disapproved by the United States Securities and Exchange Commission or by the securities commissions of any state or other jurisdiction of the United States or any other regulatory authority, and none of the foregoing authorities or any securities commission has passed upon or endorsed the merits of the offering of the securities or the accuracy or adequacy of this presentation or any other document connected with the Rights Issue. Any representation to the contrary is a criminal offence in the United States.

This presentation is for information purposes only and is not intended to and does not constitute or form part of any offer or invitation to purchase or subscribe for, or any solicitation to purchase or subscribe for, any securities or to take up any entitlements to any securities in any jurisdiction. No offer or invitation to purchase or subscribe for, or any solicitation to purchase or subscribe for, any securities or to take up any securities or to take up any entitlements to any securities will be made in any jurisdiction in which such an offer or solicitation is unlawful.

No securities have been nor will be registered under the Securities Act or under any securities laws of any state or other jurisdiction of the United States and may not be offered, sold, taken up, exercised, resold, renounced, transferred or delivered, directly or indirectly, within the United States except pursuant to an applicable exemption from or in a transaction not subject to the registration requirements of the Securities Act and in compliance with any applicable securities laws of any state or other jurisdiction of the United States. There will be no public offer of any securities in the United States.

Aston Martin Lagonda Investor Relations Team

investor.relations@astonmartin.com

www.astonmartinlagonda.com

Charlotte Cowley – Director of Investor Relations

charlotte.cowley@astonmartin.com

Tel: +44 (0)20 7076 5426

Brandon Henderson – Senior Manager, Investor Relations

brandon.henderson@astonmartin.com

Tel: +44 (0)20 7076 5406



